

RECORD RESULTS IN 2018

SIKA MEDIA AND INVESTOR PRESENTATION FEBRUARY 22, 2019



TABLE OF CONTENTS

1. HIGHLIGHTS

PAUL SCHULER, CEO

2. UPDATE ON PAREX

3. FINANCIAL RESULTS

ADRIAN WIDMER, CFO

4. STRATEGY EXECUTION

PAUL SCHULER, CEO

5. OUTLOOK

PAUL SCHULER, CEO

THOMAS HASLER, GLOBAL BUSINESS AND

INDUSTRY

CHRISTOPH GANZ, AMERICAS

6. QUESTIONS & ANSWERS



1. HIGHLIGHTS PAUL SCHULER, CEO



- 1. Record results
 - Sales growth of 13.6% in local currencies to CHF 7.09 billion in 2018
 - CHF 945.9 million EBIT (+5.5%)
 - CHF 687.1 million net profit (+5.9%)
- 2. Key investments
 - 1 new national subsidiary
 - 11 new factories
 - 4 acquisitions
- 3. Strategy and Outlook
 - Outlook 2019: in line with the strategic targets, sales growth of 6 to 8% and overproportional profit increase expected
 - 2020 strategic targets confirmed



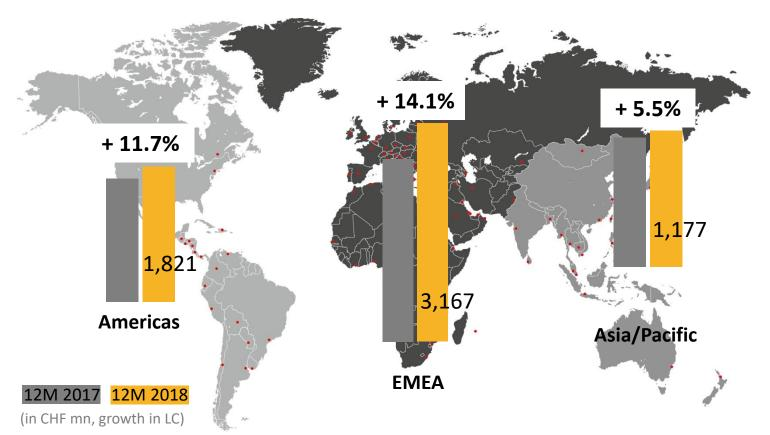
KEY FIGURES RECORD RESULTS

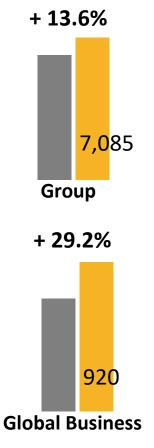
in CHF mn	2017	2018	Δ%
Net sales	6,248.3	7,085.4	+ 13.4%
EBIT	896.3	945.9	+ 5.5%
Net profit	649.0	687.1	+ 5.9%
ROCE	29.8%	26.2%	



STRONG GROWTH MOMENTUM CONTINUED IN 2018

13.6% SALES GROWTH IN LC (13.4% IN CHF)







HIGH OPERATING SPEED CONTINUED IN 2018

INVESTMENTS IN NEW PLANTS

Opening of Sika plants:

- New mortar plant Vietnam
- 1st admixture plant Senegal
- New admixture factory Saudi Arabia
- New admixture and mortar plant Azerbaijan
- **Mortar and admixture factory United Arab Emirates**
- **Automotive plant Mexico**
- 2 new admixture plants Kazakhstan
- New admixture plant Russia
- Admixture, mortar and liquid applied membrane plant in Peru
- Admixture, mortar, and liquid applied membrane plant in Guatemala





New factory in Dubai

(Hanoi, March 2018)

(Dakar, April 2018)

(Dammam, June 2018)

(Baku, July 2018)

(Dubai, August 2018)

(Querétaro, September 2018)

(Almaty and Astana, October 2018)

(Yekaterinburg, October 2018)

(Lima, November 2018)

(Palin, December 2018)



HIGH OPERATING SPEED CONTINUED IN 2018 EXPANSION IN EMERGING MARKETS

New subsidiary:

Honduras (February 2018)

Now present in 101 countries with own national subsidiaries







HIGH OPERATING SPEED CONTINUED IN 2018

CLOSING OF 4 ACQUISITIONS

Company	Country	Target Market
Faist ChemTec	Global	Global Business
Index Construction Systems and Products	Italy	Roofing & Waterproofing
Polypag	Switzerland	Sealing & Bonding
Fibermesh Concrete Fibers	Global	Concrete
Arcon Membrane Srl*	Romania	Roofing & Waterproofing

Total annual sales: CHF 398 million

* closing expected in first half 2019



Faist ChemTec



Index Construction Systems and Products

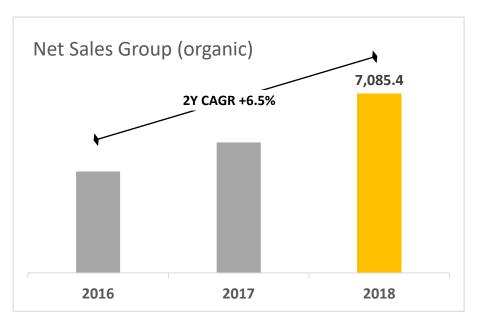


Fibermesh Concrete Fibers



EXCELLENT ORGANIC SALES GROWTH FOR THE GROUP OF 6.8%

 Above-average growth rates were achieved in Eastern Europe, Africa, USA, Indonesia, India, and China





MahaNakhon Building, Bangkok



One Vanderbilt, NYC



"The Circle" at Zurich Airport, Switzerland



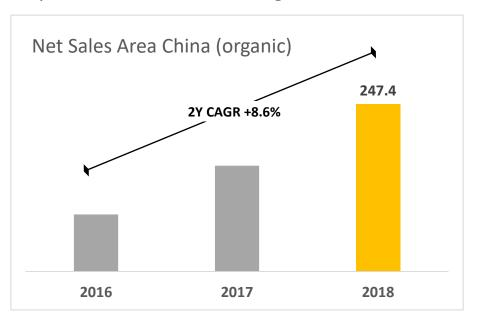
Infrastructure Project, A9, France



in CHF mn, growth in LC

STRONG ORGANIC GROWTH MOMENTUM - CHINA

- Enhancement of specification business and development of contractor network
- Implementation of megacities distribution business plan for Interior Finishing and Refurbishment





Pudong Airport, Shanghai

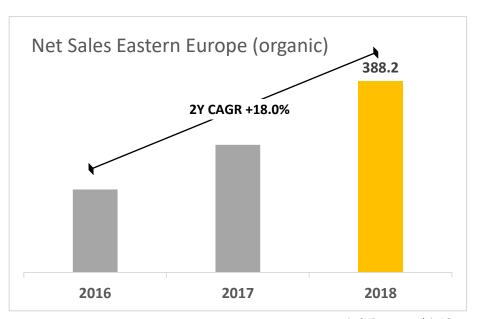


Suzhou Central Plaza, China



STRONG ORGANIC GROWTH MOMENTUM – EASTERN EUROPE

- Investments in local production sites and expansion of retail business as a base for strong growth
- Acquisitions generate momentum for future growth





Lakhta Center, Russia

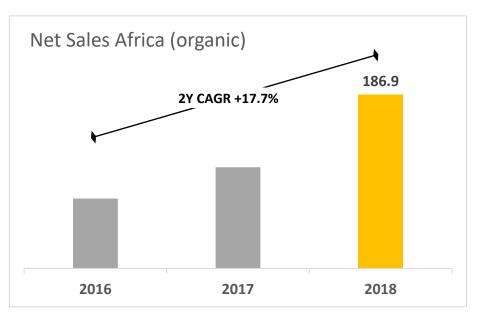


Bar-Boljare Highway, Montenegro



STRONG ORGANIC GROWTH MOMENTUM – AFRICA

- Strong development of new subsidiaries in Africa thanks to participation in main infrastructure projects
- Consistent strategy execution in fast growing markets





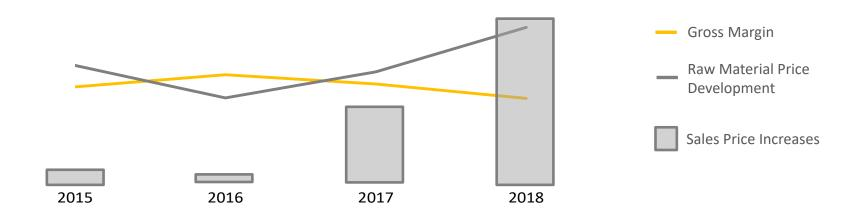
Caculo Cabaça Dam, Angola



Water treatment plant Batchenga, Cameroon



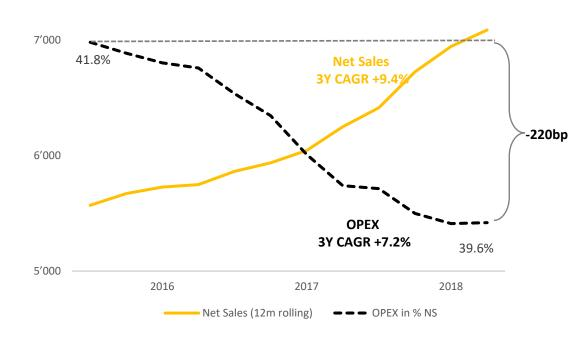
COUNTER PRESSURE FROM RISING RAW MATERIAL PRICES



- Significant increase in raw material prices since end of 2016 with biggest impact in Concrete, Flooring and Sealing & Bonding businesses
- More than 40 force majeure "shutdowns" of suppliers' plants in 2018, low water on Rhine River affecting transportation of raw materials
- Highest sales price increase in 2018 since several years



EFFICIENCY IMPROVEMENTS TO COUNTER PRESSURE ON MARGINS



Efficiency gains from:

- Operating leverage
- Lean corporate organization
- Various efficiency programs in emerging countries with volatile currencies
- Prudent cost management in countries with lower growth
- Fast integration of acquisitions / realization of synergies



URBANIZATION – HIGH REQUIREMENTS FAVOR SIKA SOLUTIONS

Demand for highperforming and specialty concrete

Innovative roofing solutions for challenging construction conditions: liquid applied membranes

Increasing safety, fire, earthquake and quality requirements



More waterproofing solutions needed

Functional sealing of building envelopes

Increasing demand for refurbishment and repair solutions

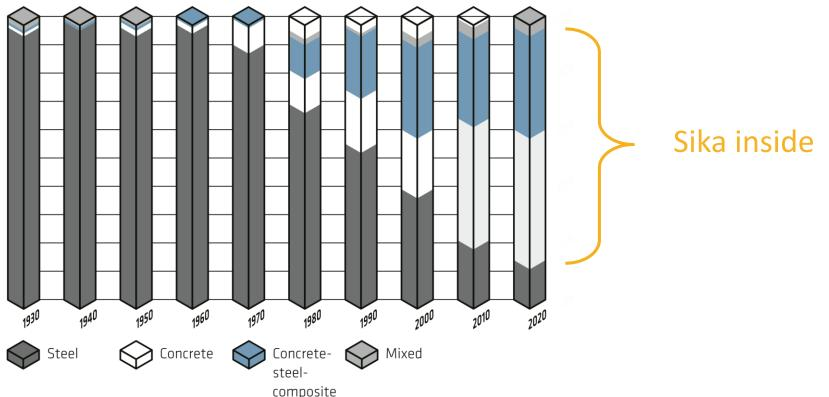


HIGHLIGHTS 2018 URBANIZATION - SUPERTALL BUILDINGS ON THE RISE Projected +1,200% in 20 years. Sika solutions are the driving force of this trend.

17

HIGHLIGHTS 2018 – URBANIZATION

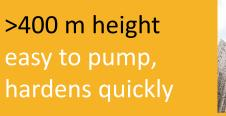
CONCRETE – NO. 1 STRUCTURAL MATERIAL FOR HIGH-RISE BUILDINGS






HIGHLIGHTS 2018 – URBANIZATION

MANAGING TIGHT CONCRETE LOGISTICS: ONE VANDERBILT, NYC





1.5 hrs
ride from plant to
job site



100 rides a day and 70,000 m³ concrete



200 bar high pressure, still cohesive



Manhattan

Every fifth truckload is officially being tested for quality

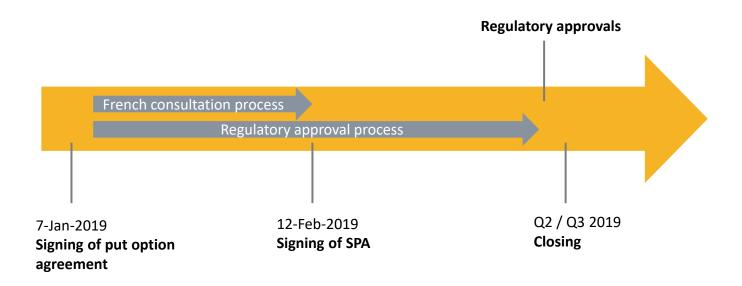


2. UPDATE ON PAREX PAUL SCHULER, CEO



UPDATE ON PAREX

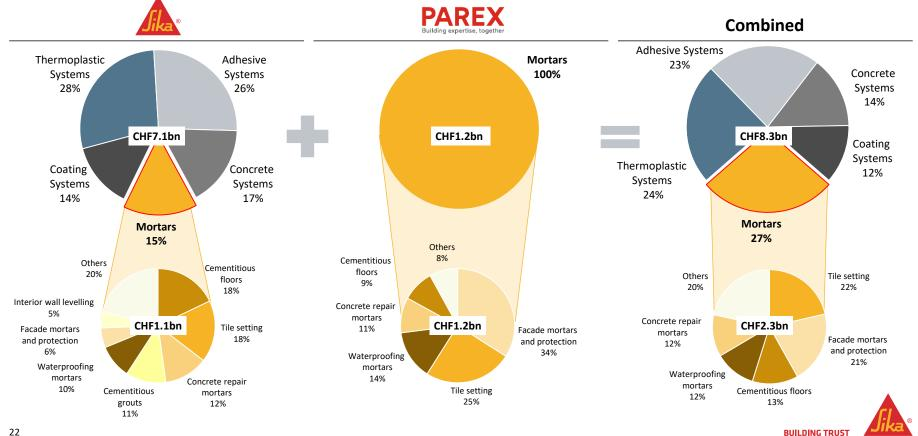
CONSULTATION PROCESS CONCLUDED - SPA SIGNED





UPDATE ON PAREX

EXPAND HIGHLY PROFITABLE MORTAR BUSINESS



3. FINANCIAL RESULTS 2018 ADRIAN WIDMER, CFO



FINANCIAL HIGHLIGHTS 2018

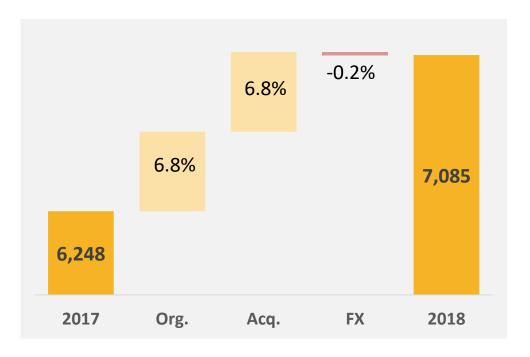
- New and all-time records in:
 - Net sales: CHF 7,085.4 million (+13.6% in LC, 13.4% in CHF)
 - EBIT: CHF 945.9 million (+5.5%) reaching 13.4% of net sales, +CHF 50 million in absolute terms
 - Excluding SGO resolution cost, EBIT is at 13.7% of net sales
 - Net Profit: CHF 687.1 million (+5.9%)
- Tax rate decreased further to 23.0%
- Earnings per share (EPS) increased 10.9% to CHF 4.69
- Strong capital efficiency (ROCE) at 26.2% driven by solid profitability and efficient capital management
- Ongoing investments of CHF 239 million incl. lease buyback (2017: CHF 163 million)



REVENUES 2018

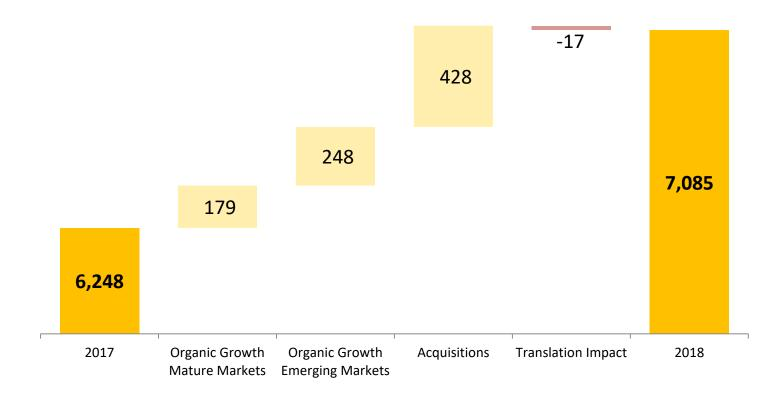
13.6% GROWTH IN LOCAL CURRENCIES

in CHF mn	2016	2017
Net sales	6,248.3	7,085.4
Organic growth		+426.2
Acquisition effect		+427.8
Currency effect		-16.9



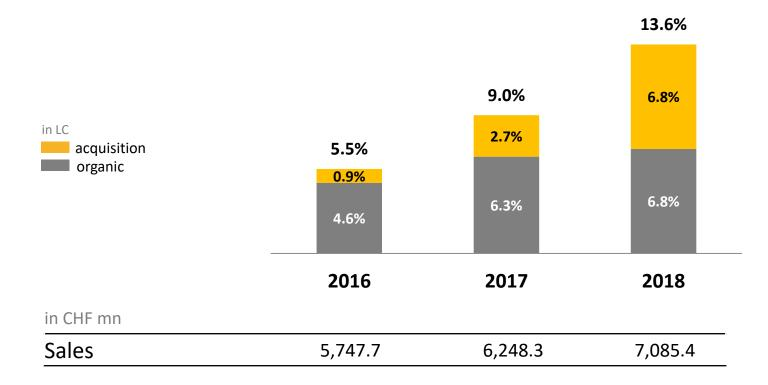


REVENUES 2018 EXECUTION ON ALL PILLARS OF THE STRATEGY



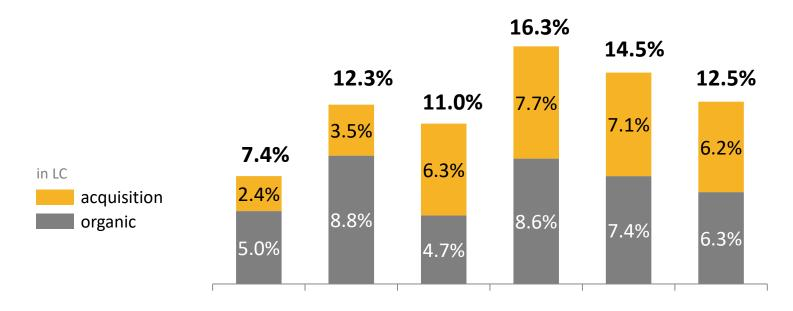


SALES GROWTH 2016 TO 2018 STRONG ORGANIC GROWTH





SALES GROWTH BY QUARTER DYNAMIC GROWTH MOMENTUM



in CHF mn	Q3 17	Q4 17	Q1 18	Q2 18	Q3 18	Q4 18
Quarterly sales	1,632.6	1,620.8	1,554.0	1,916.1	1,852.6	1,762.7



INCOME STATEMENT STRONG GROWTH AND OPERATIONAL IMPROVEMENTS

in CHF mn	2017	NS	2018	NS	Growth
Net sales	6,248.3	100%	7,085.4	100%	13.4%
Gross result	3,399.1	54.4%	3,751.7	53.0%	10.4%
Personnel costs	-1,212.1	-19.4%	-1,345.4	-19.0%	11.0%
Other OPEX	-1,118.5	-17.9%	-1,256.4	-17.7%	12.3%
Depreciation and amortization	-172.2	-2.8%	-204.0	-2.9%	18.5%
EBIT	896.3	14.3%	945.9	13.4%	5.5%
Financial expense	-34.2		-53.0		
Income taxes	-213.1		-205.8		
Net profit	649.0	10.4%	687.1	9.7%	5.9%
Tax rate		24.7%		23.0%	
Non-material costs	-2,502.8	-40.1%	-2,805.8	-39.6%	12.1%



CONSOLIDATED BALANCE SHEET

CONTINUED PRUDENT BALANCE SHEET POLICY

in CHF mn	31.12.2017	31.12.2018	Δ%
Cash and cash equivalents	1,037.9	914.0	-11.9
Other current assets	2,047.2	2,262.7	10.5
Current assets	3,085.1	3,176.7	3.0
Non-current assets	2,710.7	3,205.5	18.3
Total assets	5,795.8	6,382.2	10.1
Current liabilities	1,203.7	1,206.9	0.3
Bonds (current)	149.9	199.9	
Bonds (non-current)	549.0	2,792.9	
Other non-current liabilities	482.1	507.1	5.2
Total liabilities	2,384.7	4,706.8	97.4
Equity incl. minorities	3,411.1	1,675.4	-50.9
Total liabilities and equity	5,795.8	6,382.2	10.1
Net debt	-290.2	2,114.1	



CASH FLOW STATEMENT

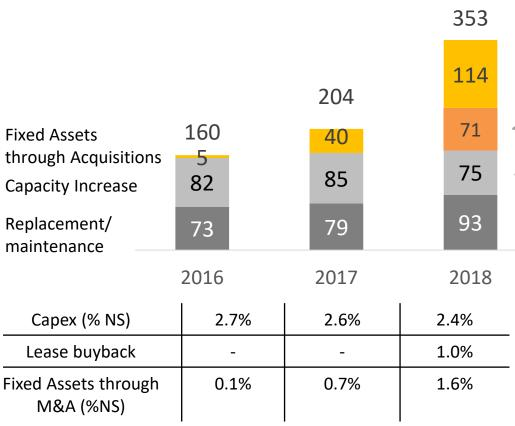
STRONG CASH FLOW DEVELOPMENT DESPITE ONE-OFF EFFECT

in CHF mn	2017	2018
Cash flow from operating activities	651.9	744.0
CapEx/sale of assets/acquisitions	-478.2	-705.2
Free cash flow	173.7	38.8
Acquisitions/financial assets	323.1	474.4
Operating free cash flow	496.8	513.2
Free cash flow	173.7	38.8
Cash flow from financing activities	-289.2	-149.6
Exchange differences	-1.6	-13.1
Net change in liquid funds	-117.1	-123.9



INVESTMENTS

EFFICIENT CAPITAL MANAGEMENT



Lease buyback

- · R&D building in Switzerland
- Production facility in Switzerland

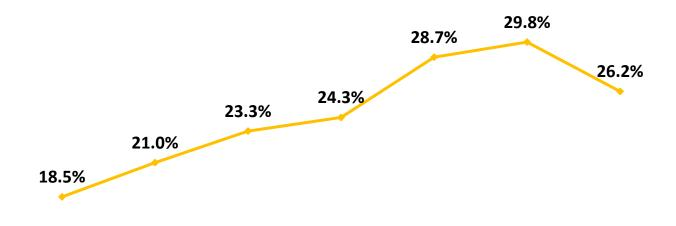
11 new Factories

- A mortar plant in Hanoi, Vietnam
- A new plant in Dakar, Senegal
- A new admixture factory in Dammam, Saudi Arabia
- A new plant in Baku, Azerbaijan
- A new plant in Dubai, UAE, replacing our old one in Dubai
- A new automotive plant in Queretaro, Mexico
- 2 new admixtures plants in Almaty and Astana, Kazakhstan
- A new admixture plant in Yekaterinburg, the fourth largest city in Russia
- A new factory in Lima, Peru, replacing our old factory in Lima
- A new plant in Palin near Guatemala City



32

RETURN ON CAPITAL EMPLOYED (ROCE 2012 – 2018) STRONG ROCE WITH IMPACT FROM ACQUISITIONS





2012 2013 2014 2015 2016 2017 2018

RECORD DIVIDEND

BOARD PROPOSES 10.8% DIVIDEND INCREASE

Dividend payment CHF 2.05 per share (+10.8% vs. PY)

in CHF mn	2017	2018
Group profit (after minorities)	643.5	682.9
Dividend out of retained earnings	281.8	290.6
Dividend per share	1.85*	2.05*
Total payout ratio	43.8%	42.6%

^{*}in CHF

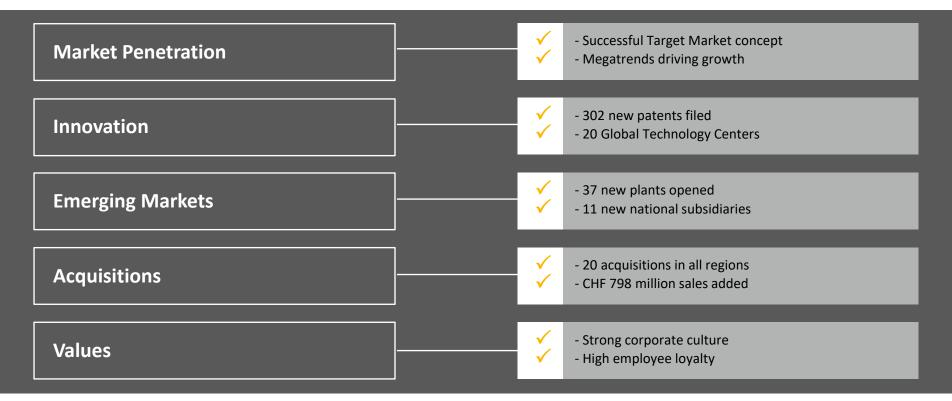


4. SUCCESSFUL STRATEGY EXECUTION PAUL SCHULER, CEO



SIKA'S GROWTH MODEL DELIVERS

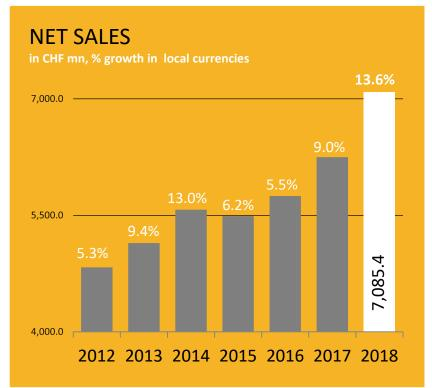
KEY INVESTMENTS SINCE 2015

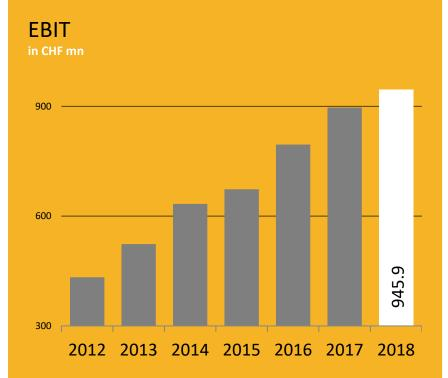




SIKA'S GROWTH MODEL DELIVERS

CONTINUED GROWTH IN SALES AND PROFIT (FULL YEAR)







SIKA'S GROWTH MODEL DELIVERS STRATEGIC TARGETS 2020

MARKET PENETRATION 6 - 8% ANNUAL GROWTH **30 NEW PLANTS INNOVATION 105 NATIONAL SUBSIDIARIES EMERGING MARKETS** 14 - 16% EBIT MARGIN PER **YEAR ACQUISITIONS** > 10% OPERATING FREE CASH **FLOW PER YEAR VALUES** > 25% ROCE PER YEAR

5. OUTLOOK

PAUL SCHULER, CEO THOMAS HASLER, GLOBAL BUSINESS & INDUSTRY CHRISTOPH GANZ, AMERICAS



OUTLOOK GLOBAL BUSINESS

- Volatile market conditions driven by uncertainty created by "Trade war", Brexit and regulatory confusion (Diesel, EV, Hybrid) leading to delayed consumer decisions
- Record high level of projects and nominations in execution fueling overproportional sales growth in 2019 and beyond with traditional and new manufacturers
- Significant increase in development of full electric and hybrid vehicles (car, bus and truck) which offer additional 20% market potential beyond the combustion engine driven vehicles
- Additional strong growth potential driven by increased needs for light weight, multi-material concepts, comfort and safety based on fully integrated portfolio (Faist ChemTec, Axson)
- Strengthening of global supply footprint with new factory and tech center in Pune area to support sealant, adhesives, acoustic and resin needs in the fast growing Indian market



Ford Explorer



Dyson project car



OUTLOOK

AMERICAS

- Positive market environment expected for the USA and Canada
- Challenging markets in Latin America (Argentina, Mexico) with some bright spots (Brazil, Colombia)
- Sika also able to deliver profitable growth in challenging markets by focusing on innovation, big city approach, distribution channels, project selling
- Combination of North- and Latin America into one Region Americas on track and resulting in benefits: US specifications in Latin America, mining business for North America, acrylic waterproofing for US sunbelt, PVC roofing and park deck coating for Latin America
- New customers and project wins, plus sales price increases and efficiency projects implemented last year will deliver positive results in 2019
- New plants to increase market penetration (Peru, Colombia, Ecuador, Guatemala)
- Online selling with strong customer demand
- Parex acquisition to boost market position in Latin America and to move into new markets in the USA



Metro Line 6, São Paulo



Chelsea Stratus, New York



OUTLOOK

EMEA

- Positive construction market development and promising new opportunities for industry business
- Excellent development in Eastern Europe thanks to numerous infrastructure projects and strong growth in distribution business
- Specification and cross-selling in substantial projects such as: Project "The Circle", Zurich Airport, Switzerland; Ion Accelerator project FAIR, Darmstadt, Germany; Brenner Base Tunnel, Austria/Italy; new Al Maktoum Airport and Tunnel 'Storm Water System', Dubai; Major tunneling projects in Sweden and Norway
- Promising development in online business (including Internet Pure Players)
- Further increase of local footprint and capacities in emerging markets (e.g. Senegal, Cameroon, Tanzania and Ethiopia)
- Parex to have a very positive impact on the business in France



Tunnel projects, Sweden



New Cultural Center, Athens



OUTLOOK

ASIA/PACIFIC

- Market in Asia/Pacific remains strong with huge growth potential in all Target Markets
- Strong growth likely in China, India and parts of South East Asia. Challenging markets will continue in Malaysia, Hong Kong and the Philippines.
- Continued development of distribution channels throughout China, India,
 Japan and South East Asia
- Tokyo 2020 Olympics will be major focus in Japan
- Expansion of production base and supply chain with the completion of 4 more production sites
- Continuation of acquisition activity in our key market to spur additional growth
- Parex acquisition will significantly boost our market position in the region particularly in China, Singapore and Australia. Solid growth in Malaysia, Thailand and the Philippines.



Infrastructure Projects, Ho Chi Minh City



STRONG OUTLOOK 2019 CONTINUATION OF SUCCESSFUL GROWTH STRATEGY

- 6 to 8% sales growth in local currencies (excluding Parex)
- Sales to exceed CHF 8 billion for the first time, depending on closing date of Parex transaction
- Over-proportional profit increase expected for the year
- Opening of 7 to 9 new factories
- Strategy 2023 to be communicated at Capital Markets Day on October 3, 2019



6. QUESTIONS AND ANSWERS





THANK YOU FOR YOUR ATTENTION



FORWARD-LOOKING STATEMENT

This presentation contains certain forward-looking statements. These forward-looking statements may be identified by words such as 'expects', 'believes', 'estimates', 'anticipates', 'projects', 'intends', 'should', 'seeks', 'future' or similar expressions or by discussion of, among other things, strategy, goals, plans or intentions. Various factors may cause actual results to differ materially in the future from those reflected in forward-looking statements contained in this presentation, among others:

- Fluctuations in currency exchange rates and general financial market conditions
- Interruptions in production
- Legislative and regulatory developments and economic conditions
- Delay or inability in obtaining regulatory approvals or bringing products to market
- Pricing and product initiatives of competitors
- Uncertainties in the discovery, development or marketing of new products or new uses of existing products, including without limitation negative results of research projects, unexpected side-effects of pipeline or marketed products
- Increased government pricing pressures
- Loss of inability to obtain adequate protection for intellectual property rights
- Litigation
- Loss of key executives or other employees
- Adverse publicity and news coverage

Any statements regarding earnings per share growth are not a profit forecast and should not be interpreted to mean that Sika's earnings or earnings per share for this year or any subsequent period will necessarily match or exceed the historical published earnings or earnings per share of Sika.

For marketed products discussed in this presentation, please see information on our website: www.sika.com

All mentioned trademarks are legally protected.

